## Market Outlook

January 22, 2020

## **Market Cues**

Indian markets are likely to open positive tracking global indices and SGX Nifty.

The US stocks fluctuated over the course of the trading day on Tuesday before ending the session mostly lower. With the drop on the day, the major averages pulled back off the record closing highs set last Friday. The Dow dipped 0.5 percent to 29,186 and the Nasdaq fell 0.2 percent to 9,370.

UK stocks ended mostly lower on Tuesday with investors largely making cautious moves. The benchmark FTSE 100 was down by 0.5 percent to 7,610.

On domestic front, Indian markets fell for a second straight session on Tuesday, mirroring weak global cues after the International Monetary Fund (IMF) lowered its global growth estimate for 2020 and China reported fourth death following the outbreak of a new coronavirus. The benchmark, BSE Sensex was down by 0.5 percent to 41,324.

## **News Analysis**

Nearly half billion people currently unemployed or underemployed: UN

Detailed analysis on Pg2

### **Investor's Ready Reckoner**

Key Domestic & Global Indicators

Stock Watch: Latest investment recommendations on 150+ stocks erer Pg5 onwards

## **Top Picks**

Company	Sector	Rating	CMP (₹)	Target (₹)	Upside (%)
ICICI Bank	Financials	Accumulate	531	590	11.1
Hawkins Cooker	Others	Buy	3,966	4,353	9.8
Larsen & Toubro	Others	Buy	1,303	1,850	42.0
KEI Industries	Miscellaneous	Вυу	531	658	24.0
Ultratech Cement	Financials	Вυу	4,482	4,982	11.2

More Top Picks on Pg4

#### **Domestic Indices** Chg (%) (Pts) (Close) **BSE Sensex** (0.5) (205) 41,324 Nifty 12,169 (0.5) (55) Mid Cap (0.2) (32) 15,586 Small Cap 14,651 0 0 Bankex (0.4) (139) 35,301

Global Indices	Chg (%)	(Pts)	(Close)
Dow Jones	(0.5)	(152)	29,186
Nasdaq	(0.2)	(18)	9,370
FTSE	(0.5)	(41)	7,610
Nikkei	(0.9)	(219)	23,864
Hang Seng	(2.8)	(811)	27,935
Shanghai Com	(1.4)	(44)	3,052

Advances / Declines	BSE	NSE
Advances	1,107	762
Declines	1,396	1012
Unchanged	171	371

Volumes (₹ Cr)	
BSE	1,935
NSE	34,585

Net Inflows (₹ Cr)	Net	Mtd	Ytd
FII	(1421)	10,752	10,752
*MFs	236	2,308	2,308

Top Gainers	Price (₹)	Chg (%)
IDEA	5.92	21.81
CANFINHOME	464.1	19.2
SREINFRA	10.28	9.95
INFRATEL	240.35	8.34
HAL	868	7.84

Top Losers	Price (₹)	Chg (%)
PRESTIGE	381.75	-8.02
DCBBANK	183.45	-6.95
TATASTEELPP	60.65	-6.84
GRANULES	139.65	-5.1
PFC	106.7	-5.03
As on Jan 20, 2020		



\lambda Angel Broking

Service Truly Personalized



Nearly half billion people currently unemployed or underemployed: UN

Powered By

More than 470 million people worldwide are currently unemployed or underemployed, the UN said on Monday, warning that a lack of access to decent jobs was contributing to social unrest. The global unemployment rate has remained relatively stable over much of the past decade, according to the UN's International Labour Organisation. But while the rate -- which stood at 5.4 per cent last year -- is not expected to change much, overall jobless numbers are likely to inch up as slowing economies reduce the number of jobs available to a growing population.

This year, the number of people registered as unemployed is expected to rise to 190.5 million up from 188 million in 2019, ILO said in its annual World Employment and Social Outlook report. At the same time, the UN body stressed that some 285 million people worldwide are considered underemployed, meaning they either work less than they want to, have given up searching for work or otherwise lack access to the labour market. That amounts to nearly half a billion people and represents a full 13 per cent of the global labour force, the ILO pointed out.

## **Economic and Political News**

- Mutual funds add 6.8 million folios in 2019 taking tally to 87 million
- Shah firm on CAA despite protests; Congress accuses him and Modi of lying
- Despite recovery in exports to US, India's textile exports decline 8%
- After two months of positive sales, auto sales fall by 15% in December
- Nearly half billion people currently unemployed or underemployed: UN

#### **Corporate News**

- L&T Q3 preview: Analysts see a cut in order inflow guidance for FY20
- Premium Content Maruti signals exit from diesel space; Hyundai gears up to dominate segment
- Top realtors in talks with Graphite India to acquire Bengaluru land

# Angel Broking<sup>®</sup> Service Truly Personalized

# **Top Picks**

Company	Market Cap (₹ Cr)	CMP (₹)	Target (₹)	Upside (%)	Rationale
ICICI Bank	343,547	531	590	11.1	Well capitalized with CAR of 18.1% which gives sufficient room to grow asset base. Faster resolution of NPA would reduce provision cost, which would help to report better ROE.
Maruti Suzuki	220,612	7,303	7,783	6.6	GST regime and the Gujarat plant are expected to improve the company's sales volume and margins, respectively.
Safari Industries	1,403	628	1,000	59.3	Third largest brand play in luggage segment Increased product offerings and improving distribution network is leading to strong growth in business. Likely to post robust growth for next 3-4 years
Parag Milk Foods	1,263	150	200	33.2	One of the leading Indian dairy products companies in India created strong brands in dairy products. Rising revenue share of high-margin Value Added Products and reduction in interest cost is likely to boost margins and earnings in next few years.
KEI Industries	4,218	531	658	24.0	High order book execution in EPC segment, rising B2C sales and higher exports to boost the revenues and profitability
Hawkins Cooker	2,098	3,966	4,353	9.8	We forecast HCL to report healthy top-line CAGR of ~14% to `976cr over FY19-22E on the back of government initiatives, new product launches, strong brand name and wide distribution network. On the bottom-line front, we estimate ~23% CAGR to `100cr due to strong revenue and operating margin improvement
Shriram Transport Finance	24,720	1,090	1,410	29.4	SHTF is in the sweet spot with benefits from stronger CV volumes, NIMs unaffected by rising bond yields on the back of stronger pricing power and an enhancing ROE by 750bps over FY18-20E, supported by decline in credit cost.
RBL Bank	17,353	341	410	20.1	We believe advance to grow at a healthy CAGR of 35% over FY18-20E. Below peers level ROA (1.2% FY18) to expand led by margin expansion and lower credit cost.



Powered By

D

# Continued...

Company	Market Cap (₹ Cr)	CMP (₹)	Target (₹)	Upside (%)	Rationale
Larsen & Toubro	182,831	1,303	1,850	42.0	The company has a strong order backlog of $\sim \mathfrak{F}$ 3lakh cr. and a very strong pipeline of $\mathfrak{F}$ 9 lakh cr. for FY2020. We are positive on the prospects of the Company given the Government's thrust on Infrastructure with over 100lakh cr. of investments lined up over the next 5 years. Reduction in tax rate for domestic companies to 22% from 30% will improve profitability for the company.
Ultratech Cement	129,345	4,482	4,982	11.2	Post merger of Century textile's cement division of 13.4mn TPA from H2FY20 company will have ~110mn TPA of capacity with a dominant position in West and central India. We are positive on the long term prospects of the Company given ramp up from acquired capacities and pricing discipline in the industry. Reduction in tax rate for domestic companies to 22% from 30% will improve profitability for the company.



# **Fundamental Call**

Company	Market Cap (₹ Cr)	CMP (₹)	Target (₹)	Upside (%)	Rationale
CCL Products	2,654	200	360	80.5	CCL is likely to maintain the strong growth trajectory over FY18-20 backed by capacity expansion and new geographical foray
LT Finance Holding	23,878	119	150	25.9	L&T Fin's new management is on track to achieve ROE of 18% by 2020 and recent capital infusion of `3000cr would support advance growth.
Aditya Birla Capital	24,555	106	118	11.2	We expect financialisation of savings and increasing penetration in Insurance & Mutual fund would ensure steady growth.
Bata India	22,960	1,786	1,865	4.4	BIL is the largest footwear retailer in India, offering footwear, accessories and bags across brands. We expect BIL to report net PAT CAGR of $\sim$ 16% to $\sim$ `3115cr over FY2018-20E mainly due to new product launches, higher number of stores addition and focus on women's high growth segment and margin improvement
Amber Enterprises	4,145	1,318	NA	NA	Market leader in the room air conditioner (RAC) outsourced manufacturing space in India with a market share of 55.4%. It is a one-stop solutions provider for the major brands in the RAC industry and currently serves eight out of the 10 top RAC brands in India
HDFC Bank	681,424	1,244	1,390	11.7	HDFC Bank maintained its steady growth in the 4QFY18. The bank's net profit grew by 20.3%. Steady growth in interest income and other income aided PAT growth. The Strong liability franchise and healthy capitalisation provides strong earning visibility. At the current market price, the bank is trading at 3.2x FY20E ABV.
Nilkamal	2,180	1,461	NA	NA	We forecast Nilkamal to report top-line CAGR of ~9% to ₹2,635cr over FY17-20E on the back of healthy demand growth in plastic division. On the bottom-line front, we estimate ~10% CAGR to ₹162cr owing to improvement in volumes.
Siyaram Silk Mills	1,193	255	NA	NA	Strong brands and distribution network would boost growth going ahead. Stock currently trades at an inexpensive valuation.
Music Broadcast	744	27	NA	NA	Expected to benefit from the lower capex requirement and 15 year long radio broadcast licensing.
Inox Wind	972	44	NA	NA	We expect Inox Wind to report exponential growth in top-line and bottom-line over FY19-20E. The growth would be led by changing renewable energy industry dynamics in favor of wind energy segment viz. changes in auction regime from Feed-In-Tariff (FIT) to reverse auction regime and Government's guidance for 10GW auction in FY19 and FY20 each.
Jindal Steel & Power Limited	18,947	186	NA	NA	We expect JSPL's top line to grow at 27% CAGR over FY19-FY20 on the back of strong steel demand and capacity addition. On the bottom line front, we expect JSPL to turn in to profit by FY19 on back of strong operating margin improvement.



# Continued...

Company	Market Cap (₹ Cr)	CMP (₹)	Target (₹)	Upside (%)	Rationale
GIC Housing Finance	866	161	NA	NA	We expect loan book to grow at 24.3% over next two year; change in borrowing mix will help in NIM improvement
GMM Pfaudler	3,417	2,338	NA	NA	GMM Pfaudler Limited (GMM) is the Indian market leader in glass-lined (GL) steel equipment. GMM is expected to cross CAGR 15%+ in revenue over the next few years mainly led by uptick in demand from user industries and it is also expecting to increase its share of non-GL business to 50% by 2020.

## Global economic events release calendar

Date	Time	Country	Event Description	Unit	Period	Bloc	omberg Data
						Last Reported	Estimated
May 16, 2019		Ы	Housing Starts YoY	% Change	Sep	0.02	(0.01)
May 17, 2019		JN	Annualized Housing Starts	% Change	Sep	0.957m	0.950m
May 17, 2019		ЛГ	Construction Orders YoY	% Change	Sep	0.01	
May 20, 2019	12:00 AM	ES	Industrial Production YoY	% Change	Sep	0.06	
May 21, 2019	12:00 AM	RO	ILO Unemployment Rate	% Change	Sep	0.04	
May 24, 2019	3:15 AM	DE	Unemployment Rate SA	% Change	Sep	0.03	
May 25, 2019	4:30 AM	DE	Unemployment Rate Gross Rate	% Change	Sep	0.04	0.04
May 26, 2019	4:30 AM	FI	Trade Balance	% Change	Aug F	-400m	
May 28, 2019	4:30 AM	TU	Economic Confidence	% Change	Oct	71.00	
May 30, 2019	5:20 AM	TU	Trade Balance	% Ratio	Sep	-2.42b	-1.90b
May 30, 2019	5:20 AM	TU	Central Bank Inflation Report	%			
June 02, 2019	5:30 AM	TH	Exports YoY	% Change	Sep	0.06	
June 03, 2019	5:30 AM	TH	Exports	% Change	Sep	\$22380m	
June 04, 2019	5:31 AM	TH	Imports YoY	%	Sep	0.24	
June 08, 2019	5:31 AM	TH	Imports	%	Sep	\$21776m	
June 09, 2019	5:31 AM	TH	Trade Balance	Thousands	Sep	\$604m	
June 10, 2019	6:00 AM	TH	BoP Current Account Balance	% Change	Sep	\$753m	\$1200m
June 11, 2019	0-Jan-00	AU	CPI YoY	% Change	3Q	0.02	0.02

## Macro watch



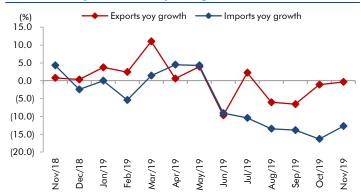
Source: CSO, Angel Research

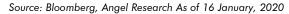
#### Exhibit 3: Monthly CPI inflation trends

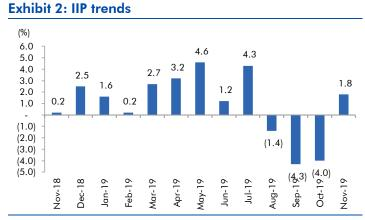


Source: MOSPI, Angel Research

#### Exhibit 5: Exports and imports growth trends

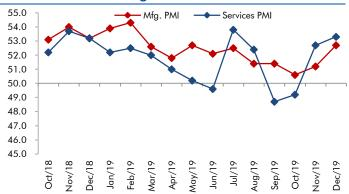






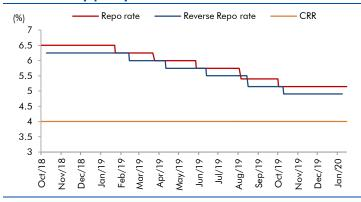
Source: MOSPI, Angel Research

#### Exhibit 4: Manufacturing and services PMI



Source: Market, Angel Research; Note: Level above 50 indicates expansion

#### Exhibit 6: Key policy rates



Source: RBI, Angel Research

Angel Broking<sup>®</sup> Service Truly Personalized

Powered By

## **Global watch**

🚵 Angel Broking

Service Truly Personalized

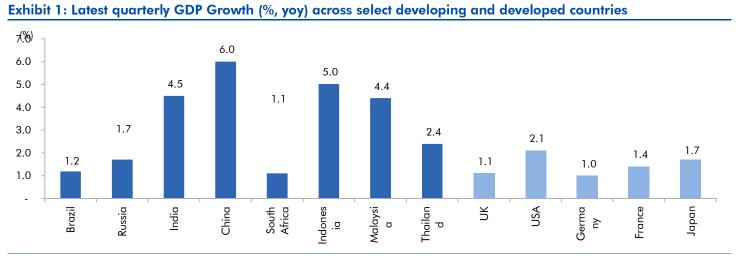
Powered By

1.6

France

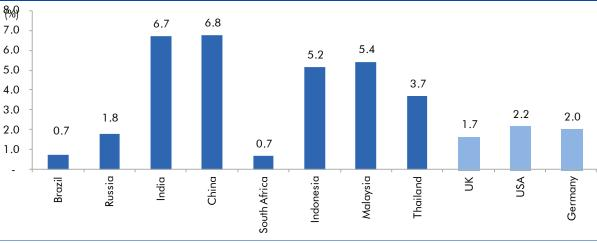
1.5

Japan

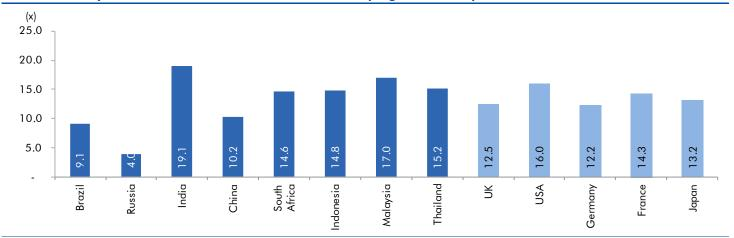


Source: Bloomberg, Angel Research





Source: IMF, Angel Research



#### Exhibit 3: One year forward P-E ratio across select developing and developed countries

Source: IMF, Angel Research As of 16 Jan, 2020

# Angel Broking<sup>®</sup> Service Truly Personalized



				Returns (9	%)
Country	Name of index	Closing price	1M	3M	1YR
Brazil	Bovespa	117632	5.1	12.6	25.1
Russia	Micex	3130	4.1	15.3	27.9
India	Nifty	12301	2.1	7.6	13.0
China	Shanghai Composite	3086	3.4	3.2	20.1
South Africa	Top 40	51725	1.2	1.3	8.2
Mexico	Mexbol	44773	0.9	3.5	2.7
Indonesia	LQ45	1028	2.7	7.2	0.9
Malaysia	KLCI	1576	0.4	0.6	-6.1
Thailand	SET 50	1067	1.7	-1.7	1.1
USA	Dow Jones	28939	2.5	7.1	20.3
UK	FTSE	7622	1.4	5.7	10.5
Japan	Nikkei	23906	-0.2	7.7	17.2
Germany	DAX	13456	0.4	6.5	23.6
France	CAC	6040	0.8	5.9	26.2

Source: Bloomberg, Angel Research As of 16 January, 2020

# Angel Broking<sup>®</sup> Service Truly Personalized



## Exhibit 7: Historical Angel Top Picks/Fundamental Calls

13-01-2020	Top Picks				
		Hawkins Cooker	3,591	4,353	Open
06-06-2019	Fundamental	Inox Wind	55		Hold
10-08-2018	Top Picks	Inox Wind	107	127	Open
08-11-2019	Top Picks	TTK Prestige	6075		Closed(08/11/2019)
30-11-2018	Top Picks	TTK Prestige	7,206	8,200	Open
09-08-2018	Top Picks	TTK Prestige	6,206	7,500	Open
07-10-2019	Fundamental	Aurobindo Pharma	460		Closed(07/10/2019)
26-09-2019	Fundamental	Aurobindo Pharma	610		Hold
07-09-2019	Top Picks	Aurobindo Pharma	759	870	Open
06-07-2018	Top Picks	Aurobindo Pharma	603	780	Open
31-10-2019	Top Picks	RBL Bank	312	410	Open
22-07-2019	Top Picks	RBL Bank	500	650	Open
04-04-2019	Top Picks	RBL Bank	649	775	Open
30-08-2018	Top Picks	RBL Bank	626	690	Open
06-07-2018	Top Picks	RBL Bank	565	670	Open
02-12-2019	Fundamental	Yes Bank	64		Closed(02/12/2019)
18-07-2019	Fundamental	Yes Bank	98		Hold
30-04-2019	Fundamental	Yes Bank	168		Hold
25-01-2019	Top Picks	Yes Bank	214	280	Open
27-07-2019	Top Picks	Yes Bank	370	435	Open
06-07-2018	Top Picks	Yes Bank	348	418	Open
05-10-2019	Fundamental	Jindal Steel & Power	94		Hold
24-05-2019	Top Picks	Jindal Steel & Power	152	250	Open
07-02-2019	Top Picks	Jindal Steel & Power	135	249	Open
15-11-2018	Top Picks	Jindal Steel & Power	175	320	Open
30-06-2018	Top Picks	Jindal Steel & Power	222	350	Open
30-10-2019	Top Picks	Shriram Transport Finance Com	1,156	1410	Open
07-08-2019	Top Picks	Shriram Transport Finance Com	1,000	1385	Open
25-05-2019	Top Picks	Shriram Transport Finance Com	1,106	1470	Open
20-06-2018	Top Picks	Shriram Transport Finance Com	1,466	1,764	Open

# Angel Broking<sup>®</sup> Service Truly Personalized



## Exhibit 8: Historical Angel Top Picks/Fundamental Calls

Current Status	Target/Revised Price	Reco Price	Stocks	Top Picks/Fundamental	Date Added
Hold	1,865	1,538	Bata India	Fundamental	03-09-2019
Open	1,525	1,310	Bata India	Top Picks	03-08-2019
Open	1,479	1,189	Bata India	Top Picks	13-02-2019
Open	1,243	1,008	Bata India	Top Picks	03-11-2018
Open	1,007	918	Bata India	Top Picks	30-07-2018
Open	955	842	Bata India	Top Picks	23-07-2018
Open	948	862	Bata India	Top Picks	01-07-2018
Open	896	779	Bata India	Top Picks	18-06-2018
Hold		1,209	Amber Enterprises	Fundamental	09-01-2020
Open	1100	901	Amber Enterprises	Top Picks	25-09-2019
Open	910	637	Amber Enterprises	Top Picks	16-02-2019
Open	1135	939	Amber Enterprises	Top Picks	08-08-2018
Open	1,230	1,026	Amber Enterprises	Top Picks	14-06-2018
Closed(07/11/2019)		580	M&M	Top Picks	07-11-2019
Open	724	550	M&M	Top Picks	09-08-2019
Open	850	626	M&M	Top Picks	15-02-2019
Open	1050	918	M&M	Top Picks	07-06-2018
Open	990	860	M&M	Top Picks	04-05-2018
Hold	1390	1278	HDFC Bank	Fundamental	20-01-2020
Open	1390	1241	HDFC Bank	Top Picks	23-10-2019
Open	2620	2264	HDFC Bank	Top Picks	23-07-2019
Open	2500	2145	HDFC Bank	Top Picks	22-01-2019
Open	2350	2158	HDFC Bank	Top Picks	24-07-2018
Open	2315	1944	HDFC Bank	Top Picks	02-05-2018
Closed(17/08/2018)	1016	573	Matrimony.com Ltd	Top Picks	04-05-2018
Open	984	781	Matrimony.com Ltd	Top Picks	20-04-2018
Open	200	149	Parag Milk Foods Limited	Top Picks	25-10-2019
Open	306	190	Parag Milk Foods Limited	Top Picks	07-08-2019
Open	359	211	Parag Milk Foods Limited	Top Picks	12-02-2019
Open	330	256	Parag Milk Foods Limited	Top Picks	06-11-2018
Open	410	310	Parag Milk Foods Limited	Top Picks	15-05-2018

# Angel Broking<sup>®</sup> Service Truly Personalized





## Exhibit 9: Historical Angel Top Picks/Fundamental Calls

Date Added	Top Picks/Fundamental	Stocks	Reco Price	Target/Revised Price	Current Status
16-04-2018	Top Picks	Parag Milk Foods Limited	249	333	Open
15-01-2020	Fundamental	GMM Pfaudler Limited	1,986		Hold
19-11-2019	Top Picks	GMM Pfaudler Limited	1688	2059	Open
23-09-2019	Top Picks	GMM Pfaudler Limited	1520	1740	Open
11-06-2019	Top Picks	GMM Pfaudler Limited	1470	1570	Open
13-03-2019	Top Picks	GMM Pfaudler Limited	1265	1400	Open
27-08-2018	Top Picks	GMM Pfaudler Limited	1,170	1,287	Open
18-08-2018	Top Picks	GMM Pfaudler Limited	1,024	1,200	Open
07-08-2018	Top Picks	GMM Pfaudler Limited	984	1,100	Open
29-06-2018	Fundamental	GMM Pfaudler Limited	932	1,020	Open
14-05-2018	Fundamental	GMM Pfaudler Limited	818	900	Open
06-04-2018	Fundamental	GMM Pfaudler Limited	712	861	Open
06-12-2019	Fundamental	Ashok Leyland	75		Closed(06/12/2019)
06-06-2019	Fundamental	Ashok Leyland	70		Hold
17-08-2018	Top Picks	Ashok Leyland	128	156	Open
07-03-2018	Fundamental	Ashok Leyland Ltd	139	163	Closed (26/04/2018)
16-12-2019	Fundamental	Greenply Industries	160		Closed(16/12/2019)
31-05-2018	Fundamental	Greenply Industries	256	364	Open
03-03-2018	Fundamental	Greenply Industries	340	395	Open
43816	Top Picks	Safari Industries	623	807	Open
27-08-2018	Top Picks	Safari Industries	974	1,071	Open
14-08-2018	Top Picks	Safari Industries	868	1,000	Open
07-08-2018	Top Picks	Safari Industries	788	870	Open
16-07-2018	Top Picks	Safari Industries	693	800	Open
16-04-2018	Top Picks	Safari Industries	651	750	Open
21-02-2018	Top Picks	Safari Industries	532	650	Open
31-05-2018	Top Picks	HSIL Ltd	348		Closed (31/05/2018)
16-02-2018	Top Picks	HSIL Ltd	433	510	Open
04-11-2019	Fundamental	Elantas Beck India Ltd.	2500		Closed(04/11/2019)
07-02-2018	Fundamental	Elantas Beck India Ltd.	2155	2500	Open

## Exhibit 10: Historical Angel Top Picks/Fundamental Calls

Current Status	Target/Revised Price	Reco Price	Stocks	Top Picks/Fundamental	Date Added
Open	590	526	ICICI Bank	Top Picks	09-12-2019
Open	532	437	ICICI Bank	Top Picks	29-10-2019
Open	490	431	ICICI Bank	Top Picks	25-05-2019
Open	460	343	ICICI Bank	Top Picks	15-02-2019
Open	411	307	ICICI Bank	Top Picks	30-07-2018
Open	416	352	ICICI Bank	Top Picks	01-02-2018
Open	118	93	Aditya Birla Capital	Fundamental	06-09-2019
Open	118	89	Aditya Birla Capital	Top Picks	09-08-2019
Open	130	102	Aditya Birla Capital	Top Picks	04-06-2019
Open	218	167	Aditya Birla Capital	Top Picks	01-02-2018
Open	360	278	CCL Products	Fundamental	04-01-2018
Open	2178	1880	Nilkamal Ltd	Fundamental	03-01-2018
Closed (15/01/2018)	850	693	Capital First Ltd	Fundamental	01-01-2018
Closed	247	205	Shreyans Industries Ltd	Fundamental	30-12-2017
Closed (09/05/2018)	160		Prism Cement Ltd	Fundamental	09-05-2018
	131	118	Prism Cement Ltd	Fundamental	21-12-2017
Closed (17/01/2018)	114	92	Menon Bearings Limited	Fundamental	18-12-2017
Closed (09/02/2018)	244	188	Ruchira Papers Ltd.	Top Picks	14-12-2017
Closed(17/05/2018)		280	Century Plyboards India	Top Picks	17-05-2018
Open	400	317	Century Plyboards India	Top Picks	28-11-2017
Closed(18/06/2018)		85	LT Foods	Top Picks	19-12-2017
	96	74	LT Foods	Top Picks	06-11-2017
Closed (01/12/2017)	1277	1111	Endurance Technologies Ltd	Fundamental	16-10-2017
Hold		252	GIC Housing	Fundamental	06-06-2019
Open	655	533	GIC Housing	Top Picks	11-09-2017
Hold		58	Music Broadcast Limited	Fundamental	06-06-2019
Open	475	404	Music Broadcast Limited	Top Picks	10-10-2017
Open	434	368	Music Broadcast Limited	Top Picks	20-07-2017
Hold			L&T Finance Holding	Fundamental	
Open	210	171	L&T Finance Holding	Fundamental	03-05-2018
Closed (28/8/2017)	179	149	L&T Finance Holdings Ltd	Fundamental	07-07-2017

Angel Broking<sup>®</sup> Service Truly Personalized

# Angel Broking<sup>®</sup> Service Truly Personalized



## Exhibit 11: Historical Angel Top Picks/Fundamental Calls

Date Added	Top Picks/Fundamental	Stocks	Reco Price	Target/Revised Price	Current Status
06-07-2017	Fundamental	Syngene International	478	564	Closed (1/3/2018)
30-07-2019	Top Picks	Maruti	5558	7,783	Open
29-10-2018	Top Picks	Maruti	6705	8,552	Open
27-07-2017	Top Picks	Maruti	9315	10820	Open
05-06-2017	Top Picks	Karur Vysya Bank	127	100	Closed (12/03/2018)
21-01-2020	Top Picks	KEI Industries	517	658	Open
13-11-2019	Fundamental	KEI Industries	542		Hold
07-08-2019	Top Picks	KEI Industries	464	556	Open
12-02-2019	Top Picks	KEI Industries	349	486	Open
23-05-2018	Top Picks	KEI Industries	481	589	Open
21-05-2018	Top Picks	KEI Industries	433	508	Open
25-01-2018	Top Picks	KEI Industries	400	486	Open
04-01-2017	Top Picks	KEI Industries	167	207	Open
31-05-2018	Top Picks	Alkem Lab	1978		Closed (31/05/2018)
01-12-2016	Top Picks	Alkem Lab	1700	2441	Open
17-10-2016	Top Picks	Asian Granito	267	534	Closed (18/02/2018)
17-05-2018	Top Picks	TV Today Network	460		Closed (17/05/2018)
04-08-2016	Top Picks	TV Today Network	297	603	Open
30-01-2019	Fundamental	DHFL	162		Closed(30/01/2019)
05-04-2016	Top Picks	DHFL	189	720	Open
25-06-2018	Top Picks	Navkar Corporation	207		Closed(25/06/2018)
05-01-2016	Top Picks	Navkar Corporation	207	265	Open
09-12-2019	Top Picks	Blue Star	813		Closed(09/12/2019)
08-12-2015	Top Picks	Blue Star	357	867	Open
06-06-2019	Fundamental	Siyaram Silk Mills	337		Hold
30-10-2015	Top Picks	Siyaram Silk Mills	186	851	Open

Research Team Tel: 022 - 39357800

E-mail: research@angelbroking.com

**Angel Broking** 

Service Truly Personalized

Website: www.angelbroking.com

Powered By

#### **DISCLAIMER:**

Angel Broking Limited (hereinafter referred to as "Angel") is a registered Member of National Stock Exchange of India Limited, Bombay Stock Exchange Limited, Metropolitan Stock Exchange Limited, Multi Commodity Exchange of India Ltd and National Commodity & Derivatives Exchange Ltd It is also registered as a Depository Participant with CDSL and Portfolio Manager and Investment Adviser with SEBI. It also has registration with AMFI as a Mutual Fund Distributor. Angel Broking Limited is a registered entity with SEBI for Research Analyst in terms of SEBI (Research Analyst) Regulations, 2014 vide registration number INH000000164. Angel or its associates has not been debarred/ suspended by SEBI or any other regulatory authority for accessing /dealing in securities Market. Angel or its associates/analyst has not received any compensation / managed or co-managed public offering of securities of the company covered by Analyst during the past twelve months.

This document is solely for the personal information of the recipient, and must not be singularly used as the basis of any investment decision. Nothing in this document should be construed as investment or financial advice. Each recipient of this document should make such investigations as they deem necessary to arrive at an independent evaluation of an investment in the securities of the companies referred to in this document (including the merits and risks involved), and should consult their own advisors to determine the merits and risks of such an investment.

Reports based on technical and derivative analysis center on studying charts of a stock's price movement, outstanding positions and trading volume, as opposed to focusing on a company's fundamentals and, as such, may not match with a report on a company's fundamentals. Investors are advised to refer the Fundamental and Technical Research Reports available on our website to evaluate the contrary view, if any

The information in this document has been printed on the basis of publicly available information, internal data and other reliable sources believed to be true, but we do not represent that it is accurate or complete and it should not be relied on as such, as this document is for general guidance only. Angel Broking Limited or any of its affiliates/ group companies shall not be in any way responsible for any loss or damage that may arise to any person from any inadvertent error in the information contained in this report. Angel Broking Limited has not independently verified all the information contained within this document. Accordingly, we cannot testify, nor make any representation or warranty, express or implied, to the accuracy, contents or data contained within this document. While Angel Broking Limited endeavors to update on a reasonable basis the information discussed in this material, there may be regulatory, compliance, or other reasons that prevent us from doing so.

This document is being supplied to you solely for your information, and its contents, information or data may not be reproduced, redistributed or passed on, directly or indirectly.

Neither Angel Broking Limited, nor its directors, employees or affiliates shall be liable for any loss or damage that may arise from or in connection with the use of this information.